## Meet the Teacher

September 2023

Have you seen our Parent Handbook for all the information you need? Check your emails!



### **TERM DATES**

### 2023 - 2024

### Autumn Term 2023

- Non Pupil Day: 4 September
- Start: 5 September
- Half Term: 23 27 October
- Non Pupil Day: 30 October
- End: 15 December

### Spring Term 2024

- Bank Holiday: 1 January
- Non Pupil Day: 2 January
- Start: 3 January
- Half Term: 12 16 February
- Non Pupil Day: 19 February
- End: 28 March

### Summer Term 2024

- Non Pupil Day: 15 April
- Start: 16 April
- Bank Holiday: 6 May
- Half Term: 27 May 31 May
- End: 24 July

https://dartington-lap.co.uk/parents/term-dates/

### **SCHOOL:**

### Start of the school day:

Gates open at 08:40 and children go straight to their class and the school day begins at 08:45. Registration closes at 09:00.

Children who miss all or part of the registration period can feel very unsettled and unsure about what is happening the rest of the day, so please make sure your child arrives at the school on time.

We ask that parents do not come into the classroom at drop off and collection. As well as being important from a safeguarding perspective, it also helps to build children's independence.



### **UNIFORM**

We are a non-uniform school. Our drive to realising standards encompasses all aspects of school life; teaching & learning; relationships; behaviour and dress code. <u>Wearing suitable clothing is</u> essential. The support of parents is very important in this and it is vital that all clothing is clearly labelled.

### Guidelines for School Dress and Appearance:

- Clothing and footwear must be clean, well fitted and in good repair.
- Outdoor wear, including coats, hats and fleeces, may only be worn outdoors.
- Clothing must be free of wording and prominent logos (small, discreet logos are acceptable).
- Trousers must be appropriate for sitting, playing and learning.
- Skirts and dresses should be of an appropriate length for sitting and playing.
- Cropped t-shirts and jumpers are not appropriate.
- Footwear must be appropriately fitted with good soles to enable the children to join in comfortably with the school day. Flip flops, crocs and wellington boots are not to be worn in the classroom.
- Jewellery must not be worn.
- Pupils may not attend school with visible nail varnish

All children must have an appropriate kit for sports and Forest School. These items may be kept in school in a bag on the child's peg so they are prepared each week. They will be sent home each half term to be washed.

### Sports Kit:

- A navy Dartington PE shirt which can be ordered through Riviera Schooldays - <u>Classic Shop - Riviera Schooldays</u>
- Plain black or navy-blue shorts
- Sports trainers with suitable tread

### Forest School Kit:

- Warm clothes (hats, scarf and gloves in colder weather).
- Water proofs (trousers and overcoat).
- Correctly fitting Wellington boots.
- A water bottle.

It is essential your child has a school book bag with them every day which can be ordered and paid for on the Riviera School Days website <u>Classic Shop - Riviera Schooldays</u>

Reading books and important information will be transported daily in this bag between home and school. If your child does not have a book bag you may miss out on some vital information and in some cases we will not be able to send books home without one.

Please make sure your child knows if there is something important to be handed in. Also please make sure someone at home checks the book bag as children cannot always be relied upon to remember that there may be important information in there.

### **KEY CONTACT DETAILS**

Dartington Church of England Academy & Nursery Shinners Bridge Dartington TQ9 6JU

- Tel: 01803 862357
- Email: <u>dartington@lapsw.org</u>
- Website: <u>https://dartington-lap.co.uk/</u>
- Twitter: <u>https://twitter.com/DartingtonLAP</u>
- Facebook: <u>https://www.facebook.com/DartingtonLAP</u>

## Who will we see this year?



Mr Jones



Mrs Mathews



Jane



Mrs <u>Viney</u>





Miss B

Miss Whitehurst







Mr Mead

The Kitchen Ladies

Mrs Palmer



Who can I contact if I have a question?

Please contact your child's class teacher in the first instance The Admin team can help with any daily questions regarding lunches, letters, finance etc



A fan We

Mrs Strange can help with family support questions Mon

Ned dartingtonfamilysupport @lapsw.org Mr T can help with SEND and safeguarding questions dartingtonsendco@lapsw.org





Mrs Eversfield AHOA KS1 and EYFS can help with any questions relating to these year groups

Mr Waters AHOA KS2 can help with any questions relating to these year groups

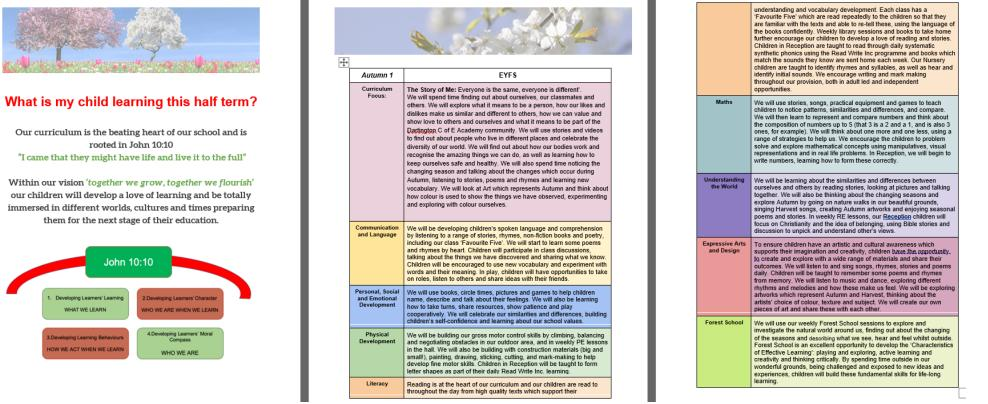


Mrs Huish, Mr Trewinnard and Mrs Strange are on the gate daily to take messages and quick questions.



# How do I know what my child is learning?

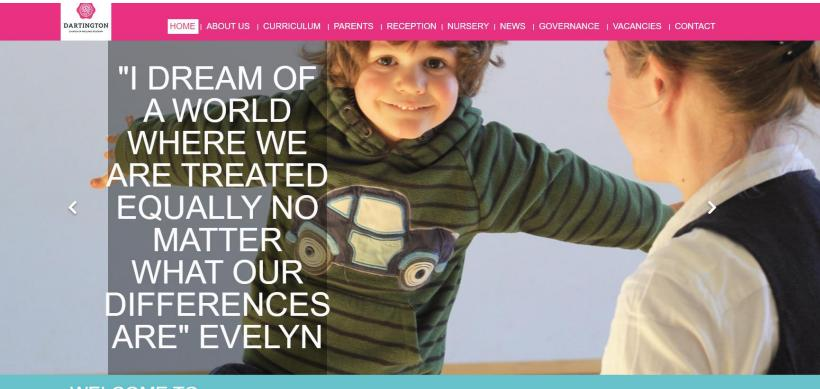
## Curriculum Booklets



These come home every half term and show you what your child is learning across all of their subjects that half term. A great piece of information to have on your fridge so you can ask questions about your child learned in their lessons that week!

# The school website

All our curriculum overviews, curriculum intent, event dates and information for wider curriculum areas such as personal development can all be found on our school website for your information.



WELCOME TO DARTINGTON CHURCH OF



## New Curriculum Open Classrooms!

This year, we will begin to add the additional open classroom events to our school year. There will be one every half term and the dates can be found in the school newsletter so you can plan ahead. These sessions will allow you to spend time in your child's classroom looking through their learning in books.

## Termly Parents evenings and annual report

• Every term, we hold parent consultations so you can have the opportunity to sit and discuss your child's progress with their class teacher. These can be booked on the MCAS app.

Monday 16th and Thursday 19th October.

• The annual reports get emailed out at the end of the academic year with clear indications of your child's progress. The final parent evening appointments enable you to chat through the successes and next steps.



			Bez	Tapestry!
*	Observations     Flags       20 per page •     1     2     3     4     5     6	6 7 8 9 10 51 52 Next≯	+ Add Observation	
		▼ Filter & Sort Observations		
	Search Q   Image: Castles and Dungeon 24 Jul 2023 12:30 PM by Ja   Well a rather wet lunch time faces. The boys were making	ne Wood but what lovely play is hap		

Users with the "See a download media button" permission can download these photos and videos

### Notes

well a rather wet lunch time but what lovely play is happening, just brings a great big smile to the grown-ups faces.

The boys were making a dungeon in the castle using the big blocks outside. Lots of cooperation happening, listening to each other, to ideas and suggestions. Alterations were made.

"I'm a knight," said Gabe.

"This is the spikes here," said KayIn. "I've made a window," he added.

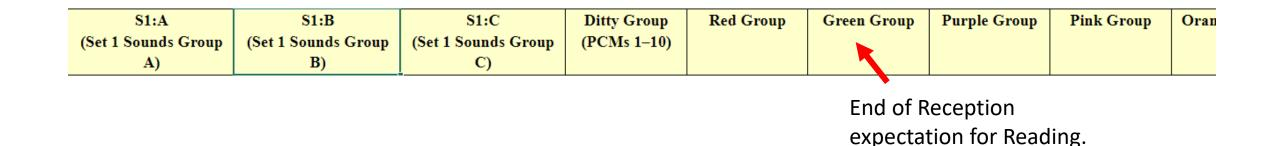
Everybody was extremely busy, I think they will be disappointed when it is time to go in.

## Read Write Inc

- Teaching children to recognise sounds (the alphabet) then gradually blending them into words. First, orally. Then, physically which leads to decoding within books using 'Fred Talk'.
- 3 sound cards to show example 'pure sounds' phonics not alphabet.
- Daily routines What a lesson looks like.
- Sound mats
- Sound cards sent home for you to work on.
- 'Sound of the day' sheets sent home each day until all Set 1 sounds are secure.
- Key words and phrases you will hear: Fred the Frog 'Fred Talk', 'Fred Fingers', pencil g flick'.



• Colour bands – Different groups



• R.W.Inc books will be sent home weekly (Friday) when read together in class together with their R.W.Inc teacher.

- A Reading for pleasure book and ebook will be sent home and set on Monday. This gives us time to sort any problems throughout the week.
- Oxford Owl Log on information in the front of the reading diary.

When children are learning to blend, weekly books are also uploaded onto this for children to access at home.

https://www.oxfordowl.co.uk/welcome-back/for-school-back/read-write-inc-phonics-ebook-library-subscriptionmenu/resources--3

When at 'Red', the books will be based on a similar theme to the book they read in school that week.

## Reading Diary – Share on screen from desktop

### How can I help at home?

01

Reading the newsletters to ensure you child has everything they need. 02

Communicating with us of any changes at home for your child so we can support where we can. 03

Communicating any concerns that you have swiftly so we can meet to discuss actions and support.



Completing the home learning to help your child to raise their confidence and fluency in their learning.



**ROBINS &** 

WRENS

Important messages for next week: During the hot and sunny weather, please send your child to school wearing suncream and a named hat.

Please ensure that all your child's belongings are named or labelled

Robins (Reception) and Wrens (Nursery) Forest School session is on Thursday each week with Mrs Mathews. Please ensure they have suitable clothing for the weather. Robins (Reception) and Wrens (Nursery) have P.E on Fridays. Please bring them to school wearing a suitable P.E kit for physical exercise je, trainers, t-shirt and shorts.

Nursery & Reception





### Stars of the week!

Who has sown seeds of our school values: Trust, Peace, Creation and Creativity, Wisdom, Compassion and Love around our school this week? The Robins Star of the Week is \_\_\_\_\_\_ for sharing her compassion with her new peers and helping them when they feel sad. The Wrens Star of the

Week is \_\_\_\_\_

	Robins Class Weekly Home Learning:								
	Maths Ruency	Writing Ruency		Reading Ruency					
	This week, there has been lots in playing dice games. If you dice games at home, please to time to play these with your of them to quickly identify the n dots on each side when rolled this 'subitising'. I∫ you do noi dice game, you can subitise e objects below 5. For examp number of birds on a bro	Please complete the 'sound of the day' sheet with your child. We will have already introduced this sound during the school <u>day</u> and it is a lovely opportunity for your child to share their learning with you at home.		Read your phonics/library book or something you enjoy each night (even if it is just a page!) Remember, we give certificates for every 10, 25, 50, and 75 books read!					
EYFS Autumn 1 Home Learning Menu									
	Expressive Arts and Design Music, DT and Art)		anding the World Geography, RE and Science)		Communication and Language				
	Rehearse and perform parts of your favourite song. You can use home-made instruments or even dance along if you wish!	and feel	hat they can see hear whilst in the natural d around them.	Play 'Sound Huns' to develop a wide range of vocabulary and improve listening skills. In their bedroom, your child covers their eyes, you choose an object to shake' move! knock etc. and your					
		Across this term, children complete the daily bitesize fuency learning (above) and choose <b>a minimum of 3</b> longer		child takes a guess at what it could have been. Remember to swap over too!					
	Development project invol		cts to complete. If the olves a physical item, l free to send it in to		hysical Development				

choose to upload a photo or

video to Tapestry.

**Reading For Pleasure** 

This half term, we love these books.

Why not visit the library in Totnes to see if they have a copy of any of them?

on their own clothes and doing

up zips.

worries together to support them.

in expressing their pelings.

## New Home Learning Offer \

Home learning requirements are not the same for every family or every child.

This year, we are trialling a different approach where you will get a 'menu' each half term.

This details daily expectations to build confidence and fluency in spellings, reading and maths.

At the bottom, it will have a menu to choose at least 3 projects for the term from across the curriculum.

# What is happening in Reception that you need to know?

- Forder Lane house Residential Care home visits
- Performances throughout the year
- Biking Summer term
- Forest School Thursday Afternoon
- P.E Friday morning. Children to arrive at school wearing appropriate P.E clothing. After Christmas, children will be expected to bring P.E kit in bags. Beginning to build independence and part of their Early Learning Goals.
- Please, please label belongings. Refrain from bringing toys and sentimental item in from home.
- Keep an eye on the weekly home learning menu the activities change each half term but any important messages and our 'Star of the week' will change weekly.

## Any questions?